

Arlington MANOR COLLECTION



ELEVATION SARTIST RENDERING ONLY













ELEVATION C



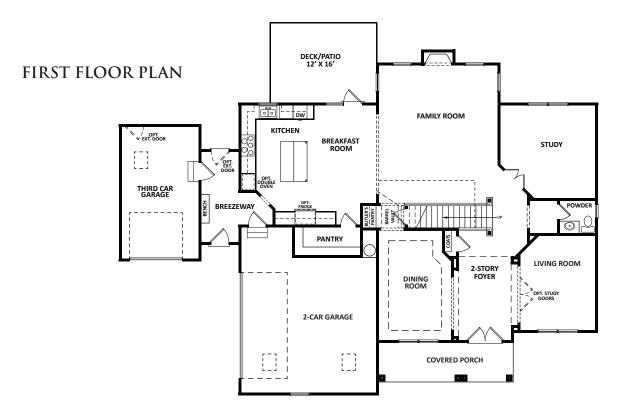
ELEVATION G

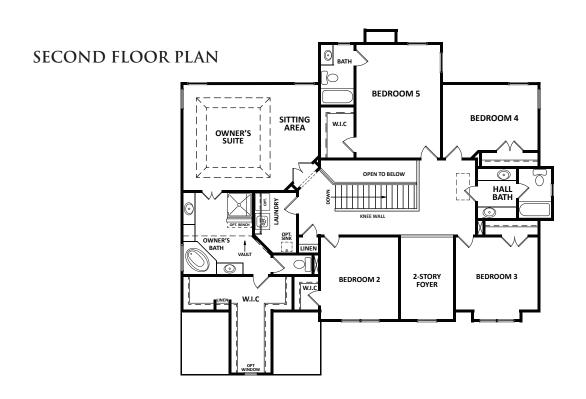


ELEVATION J

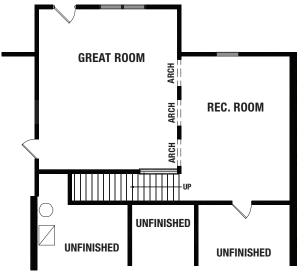


ARLINGTON FLOOR PLANS





ARLINGTON OPTIONS



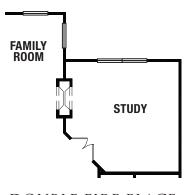




BEDROOM 6 FULL BATH OPTION.



BEDROOM 6 DIRECT ACCESS OPT.



DOUBLE FIRE PLACE OPTION.



OPTION

